Mondrian Forests: Efficient Online Random Forests

Balaji Lakshminarayanan Gatsby Unit University College London **Daniel M. Roy**Department of Engineering
University of Cambridge

Yee Whye Teh
Department of Statistics
University of Oxford

Abstract

Ensembles of randomized decision trees, usually referred to as random forests, are widely used for classification and regression tasks in machine learning and statistics. Random forests achieve competitive predictive performance and are computationally efficient to train and test, making them excellent candidates for real-world prediction tasks. The most popular random forest variants (such as Breiman's random forest and extremely randomized trees) operate on batches of training data. Online methods are now in greater demand. Existing online random forests, however, require more training data than their batch counterpart to achieve comparable predictive performance. In this work, we use Mondrian processes (Roy and Teh, 2009) to construct ensembles of random decision trees we call Mondrian forests. Mondrian forests can be grown in an incremental/online fashion and remarkably, the distribution of online Mondrian forests is the same as that of batch Mondrian forests. Mondrian forests achieve competitive predictive performance comparable with existing online random forests and periodically retrained batch random forests, while being more than an order of magnitude faster, thus representing a better computation vs accuracy tradeoff.

1 Introduction

Despite being introduced over a decade ago, random forests remain one of the most popular machine learning tools due in part to their accuracy, scalability, and robustness in real-world classification tasks [3]. (We refer to [6] for an excellent survey of random forests.) In this paper, we introduce a novel class of random forests—called *Mondrian forests* (MF), due to the fact that the underlying tree structure of each classifier in the ensemble is a so-called *Mondrian process*. Using the properties of Mondrian processes, we present an efficient *online* algorithm that agrees with its batch counterpart at each iteration. Not only are online Mondrian forests faster and more accurate than recent proposals for online random forest methods, but they nearly match the accuracy of state-of-the-art *batch* random forest methods trained on the same dataset.

The paper is organized as follows: In Section 2, we describe our approach at a high-level, and in Sections 3, 4, and 5, we describe the tree structures, label model, and incremental updates/predictions in more detail. We discuss related work in Section 6, demonstrate the excellent empirical performance of MF in Section 7, and conclude in Section 8 with a discussion about future work.

2 Approach

Given N labeled examples $(x_1,y_1),\ldots,(x_N,y_N)\in\mathbb{R}^D\times\mathcal{Y}$ as training data, our task is to predict labels $y\in\mathcal{Y}$ for unlabeled test points $x\in\mathbb{R}^D$. We will focus on multi-class classification where $\mathcal{Y}:=\{1,\ldots,K\}$, however, it is possible to extend the methodology to other supervised learning tasks such as regression. Let $X_{1:n}:=(x_1,\ldots,x_n), Y_{1:n}:=(y_1,\ldots,y_n)$, and $\mathcal{D}_{1:n}:=(X_{1:n},Y_{1:n})$.

A Mondrian forest classifier is constructed much like a random forest: Given training data $\mathcal{D}_{1:N}$, we sample an independent collection T_1,\ldots,T_M of so-called Mondrian trees, which we will describe in the next section. The prediction made by each Mondrian tree T_m is a distribution $p_{T_m}(y|\boldsymbol{x},\mathcal{D}_{1:N})$ over the class label y for a test point \boldsymbol{x} . The prediction made by the Mondrian forest is the average $\frac{1}{M}\sum_{m=1}^M p_{T_m}(y|\boldsymbol{x},\mathcal{D}_{1:N})$ of the individual tree predictions. As $M\to\infty$, the

average converges at the standard rate to the expectation $\mathbb{E}_{T \sim \mathrm{MT}(\lambda, \mathcal{D}_{1:N})}[p_T(y|x, \mathcal{D}_{1:N})]$, where $\mathrm{MT}(\lambda, \mathcal{D}_{1:N})$ is the distribution of a Mondrian tree. As the limiting expectation does not depend on M, we would not expect to see overfitting behavior as M increases. A similar observation was made by Breiman in his seminal article [2] introducing random forests. Note that the averaging procedure above is ensemble model combination and *not* Bayesian model averaging.

In the online learning setting, the training examples are presented one after another in a sequence of trials. Mondrian forests excel in this setting: at iteration N+1, each Mondrian tree $T\sim \operatorname{MT}(\lambda,\mathcal{D}_{1:N})$ is updated to incorporate the next labeled example $(\boldsymbol{x}_{N+1},y_{N+1})$ by sampling an extended tree T' from a distribution $\operatorname{MTx}(\lambda,T,\mathcal{D}_{N+1})$. Using properties of the Mondrian process, we can choose a probability distribution MTx such that T'=T on $\mathcal{D}_{1:N}$ and T' is distributed according to $\operatorname{MT}(\lambda,\mathcal{D}_{1:N+1})$, i.e.,

$$T \sim \operatorname{MT}(\lambda, \mathcal{D}_{1:N})$$

$$T' \mid T, \mathcal{D}_{1:N+1} \sim \operatorname{MTx}(\lambda, T, \mathcal{D}_{N+1}) \qquad implies \qquad T' \sim \operatorname{MT}(\lambda, \mathcal{D}_{1:N+1}). \tag{1}$$

Therefore, the distribution of Mondrian trees trained on a dataset in an incremental fashion is the same as that of Mondrian trees trained on the same dataset in a batch fashion, irrespective of the order in which the data points are observed. To the best of our knowledge, none of the existing online random forests have this property. Moreover, we can sample from $MTx(\lambda, T, \mathcal{D}_{N+1})$ efficiently: the complexity scales with the depth of the tree, which is typically logarithmic in N.

While treating the online setting as a sequence of larger and larger batch problems is normally computationally prohibitive, this approach can be achieved efficiently with Mondrian forests. In the following sections, we define the Mondrian tree distribution $MT(\lambda, \mathcal{D}_{1:N})$, the label distribution $p_T(y|x, \mathcal{D}_{1:N})$, and the update distribution $MTx(\lambda, T, \mathcal{D}_{N+1})$.

3 Mondrian trees

For our purposes, a **decision tree** on \mathbb{R}^D will be a hierarchical, binary partitioning of \mathbb{R}^D and a rule for predicting the label of test points given training data. More carefully, a **rooted, strictly-binary tree** is a finite tree T such that every node in T is either a leaf or internal node, and every node is the child of exactly one parent node, except for a distinguished root node, represented by ϵ , which has no parent. Let leaves(T) denote the set of leaf nodes in T. For every internal node $j \in T \setminus \text{leaves}(T)$, there are exactly two children nodes, represented by left(j) and right(j). To each node $j \in T$, we associate a block $B_j \subseteq \mathbb{R}^D$ of the input space as follows: We let $B_\epsilon := \mathbb{R}^D$. Each internal node $j \in T \setminus \text{leaves}(T)$ is associated with a **split** (δ_j, ξ_j) , where $\delta_j \in \{1, 2, \dots, D\}$ denotes the dimension of the split and ξ_j denotes the location of the split along dimension δ_j . We then define

$$B_{\mathsf{left}(j)} := \{ \boldsymbol{x} \in B_j : x_{\delta_j} \le \xi_j \} \quad \text{and} \quad B_{\mathsf{right}(j)} := \{ \boldsymbol{x} \in B_j : x_{\delta_j} > \xi_j \}. \tag{2}$$

We may write $B_j = (\ell_{j1}, u_{j1}] \times \ldots \times (\ell_{jD}, u_{jD}]$, where ℓ_{jd} and u_{jd} denote the ℓ ower and upper bounds, respectively, of the rectangular block B_j along dimension d. Put $\ell_j = \{\ell_{j1}, \ell_{j2}, \ldots, \ell_{jD}\}$ and $\mathbf{u}_j = \{u_{j1}, u_{j2}, \ldots, u_{jD}\}$. The decision tree structure is represented by the tuple $T = (\mathsf{T}, \delta, \xi)$. We refer to Figure 1(a) for a simple illustration of a decision tree.

It will be useful to introduce some additional notation. Let $\mathsf{parent}(j)$ denote the parent of node j. Let N(j) denote the indices of training data points at node j, i.e., $N(j) = \{n \in \{1, \dots, N\} : \boldsymbol{x}_n \in B_j\}$. Let $\mathcal{D}_{N(j)} = \{\boldsymbol{X}_{N(j)}, Y_{N(j)}\}$ denote the features and labels of training data points at node j. Let ℓ^x_{jd} and u^x_{jd} denote the lower and upper bounds of training data points (hence the superscript x) respectively in node j along dimension d. Let $B^x_j = \left(\ell^x_{j1}, u^x_{j1}\right] \times \ldots \times \left(\ell^x_{jD}, u^x_{jD}\right] \subseteq B_j$ denote the smallest rectangle that encloses the training data points in node j.

3.1 Mondrian process distribution over decision trees

Mondrian processes, introduced by Roy and Teh [19], are families $\{\mathcal{M}_t: t \in [0,\infty)\}$ of random, hierarchical binary partitions of \mathbb{R}^D such that \mathcal{M}_t is a refinement of \mathcal{M}_s whenever t > s. Mondrian processes are natural candidates for the partition structure of random decision trees, but Mondrian

¹Roy and Teh [19] studied the distribution of $\{\mathcal{M}_t : t \leq \lambda\}$ and referred to λ as the *budget*. See [18, Chp. 5] for more details. We will refer to t as time, not be confused with discrete time in the online learning setting.

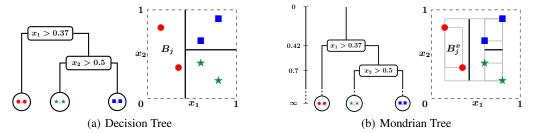


Figure 1: Example of a decision tree in $[0,1]^2$ where x_1 and x_2 denote horizontal and vertical axis respectively: Figure 1(a) shows tree structure and partition of a decision tree, while Figure 1(b) shows a Mondrian tree. Note that the Mondrian tree is embedded on a vertical time axis, with each node associated with a time of split and the splits are committed only within the range of the training data in each block (denoted by gray rectangles). Let j denote the left child of the root: $B_j = (0, 0.37] \times (0, 1]$ denotes the block associated with red circles and $B_j^x \subseteq B_j$ is the smallest rectangle enclosing the two data points.

processes on \mathbb{R}^D are, in general, infinite structures that we cannot represent all at once. Because we only care about the partition on a finite set of observed data, we introduce Mondrian trees, which are restrictions of Mondrian processes to a finite set of points. A Mondrian tree T can be represented by a tuple $(\mathsf{T}, \delta, \xi, \tau)$, where $(\mathsf{T}, \delta, \xi)$ is a decision tree and $\tau = \{\tau_j\}_{j \in \mathsf{T}}$ associates a time of split $\tau_j \geq 0$ with each node j. Split times increase with depth, i.e., $\tau_j > \tau_{\mathsf{parent}(j)}$. We abuse notation and define $\tau_{\mathsf{parent}(\epsilon)} = 0$.

Given a non-negative *lifetime* parameter λ and training data $\mathcal{D}_{1:n}$, the generative process for sampling Mondrian trees from MT $(\lambda, \mathcal{D}_{1:n})$ is described in the following two algorithms:

```
Algorithm 1 SampleMondrianTree (\lambda, \mathcal{D}_{1:n})
```

```
1: Initialize: T = \emptyset, leaves(T) = \emptyset, \delta = \emptyset, \xi = \emptyset, \tau = \emptyset, N(\epsilon) = \{1, 2, \dots, n\}
2: SampleMondrianBlock(\epsilon, \mathcal{D}_{N(\epsilon)}, \lambda)
                                                                                                                                                   \triangleright Algorithm 2
```

12:

```
Algorithm 2 SampleMondrianBlock(j, \mathcal{D}_{N(j)}, \lambda)
 2: For all d, set \ell^x_{jd} = \min(\boldsymbol{X}_{N(j),d}), u^x_{jd} = \max(\boldsymbol{X}_{N(j),d}) \Rightarrow 3: Sample E from exponential distribution with rate \sum_d (u^x_{jd} - \ell^x_{jd})
                                                                                                                ⊳ dimension-wise min and max
 4: if \tau_{\mathsf{parent}(j)} + E < \lambda then
                                                                                                                               \triangleright j is an internal node
             Set \tau_j = \tau_{\mathsf{parent}(j)} + E
Sample split dimension \delta_j, choosing d with probability proportional to u_{jd}^x - \ell_{jd}^x
 5:
 6:
             Sample split location \xi_j uniformly from interval [\ell^x_{j\delta_i}, u^x_{j\delta_i}]
 7:
             Set N(\mathsf{left}(j)) = \{n \in N(j) : \boldsymbol{X}_{n,\delta_j} \le \xi_j\} and N(\mathsf{right}(j)) = \{n \in N(j) : \boldsymbol{X}_{n,\delta_j} > \xi_j\}
 8:
 9:
             SampleMondrianBlock(left(j), \mathcal{D}_{N(\mathsf{left}(j))}, \lambda)
             SampleMondrianBlock(right(j), \mathcal{D}_{N(right(j))}, \lambda)
10:
                                                                                                                                        \triangleright j is a leaf node
11: else
             Set \tau_j = \lambda and add j to leaves(T)
```

The procedure starts with the root node ϵ and recurses down the tree. In Algorithm 2, we first compute the ℓ_{ϵ}^x and \mathbf{u}_{ϵ}^x i.e. the lower and upper bounds of B_{ϵ}^x , the smallest rectangle enclosing $X_{N(\epsilon)}$. We sample E from an exponential distribution whose rate is the so-called linear dimension of B^x_{ϵ} , given by $\sum_d (u^x_{\epsilon d} - \ell^x_{\epsilon d})$. Since $\tau_{\mathsf{parent}(\epsilon)} = 0$, $E + \tau_{\mathsf{parent}(\epsilon)} = E$. If $E \ge \lambda$, the time of split is not within the lifetime λ ; hence, we assign ϵ to be a leaf node and the procedure halts. (Since $\mathbb{E}[E] = 1/(\sum_d (u_{jd}^x - \ell_{jd}^x))$, bigger rectangles are less likely to be leaf nodes.) Else, ϵ is an internal node and we sample a split $(\delta_{\epsilon}, \xi_{\epsilon})$ from the *uniform split distribution* on B_{ϵ}^{x} . More precisely, we first sample the dimension δ_{ϵ} , taking the value d with probability proportional to $u_{\epsilon d}^{x} - \ell_{\epsilon d}^{x}$, and then sample the split location ξ_{ϵ} uniformly from the interval $[\ell^x_{\epsilon\delta_{\epsilon}}, u^x_{\epsilon\delta_{\epsilon}}]$. The procedure then recurses along the left and right children.

Mondrian trees differ from standard decision trees (e.g. CART, C4.5) in the following ways: (i) the splits are sampled independent of the labels $Y_{N(j)}$; (ii) every node j is associated with a split time denoted by τ_j ; (iii) the lifetime parameter λ controls the total number of splits (similar to the maximum depth parameter for standard decision trees); (iv) the split represented by an internal node j holds only within B_j^x and not the whole of B_j . No commitment is made in $B_j \setminus B_j^x$. Figure 1 illustrates the difference between decision trees and Mondrian trees.

Consider the family of distributions MT (λ, F) , where F ranges over all possible finite sets of data points. Due to the fact that these distributions are derived from that of a Mondrian process on \mathbb{R}^D restricted to a set F of points, the family MT (λ, \cdot) will be *projective*. Intuitively, projectivity implies that the tree distributions possess a type of self-consistency. In words, if we sample a Mondrian tree T from MT (λ, F) and then restrict the tree T to a subset $F' \subseteq F$ of points, then the restricted tree T' has distribution MT (λ, F') . Most importantly, projectivity gives us a consistent way to extend a Mondrian tree on a data set $\mathcal{D}_{1:N}$ to a larger data set $\mathcal{D}_{1:N+1}$. We exploit this property to incrementally grow a Mondrian tree: we instantiate the Mondrian tree on the observed training data points; upon observing a new data point \mathcal{D}_{N+1} , we *extend* the Mondrian tree by sampling from the conditional distribution of a Mondrian tree on $\mathcal{D}_{1:N+1}$ given its restriction to $\mathcal{D}_{1:N}$, denoted by MTx $(\lambda, T, \mathcal{D}_{N+1})$ in (1). Thus, a Mondrian process on \mathbb{R}^D is represented only where we have observed training data.

4 Label distribution: model, hierarchical prior, and predictive posterior

So far, our discussion has been focused on the tree structure. In this section, we focus on the predictive label distribution, $p_T(y|x,\mathcal{D}_{1:N})$, for a tree $T=(\mathsf{T},\boldsymbol{\delta},\boldsymbol{\xi},\boldsymbol{\tau})$, dataset $\mathcal{D}_{1:N}$, and test point \boldsymbol{x} . Let leaf(\boldsymbol{x}) denote the unique leaf node $j\in \mathsf{leaves}(\mathsf{T})$ such that $\boldsymbol{x}\in B_j$. Intuitively, we want the predictive label distribution at \boldsymbol{x} to be a smoothed version of the empirical distribution of labels for points in $B_{\mathsf{leaf}(\boldsymbol{x})}$ and in $B_{j'}$ for nearby nodes j'. We achieve this smoothing via a hierarchical Bayesian approach: every node is associated with a label distribution, and a prior is chosen under which the label distribution of a node is similar to that of its parent's. The predictive $p_T(y|\boldsymbol{x},\mathcal{D}_{1:N})$ is then obtained via marginalization.

As is common in the decision tree literature, we assume the labels within each block are independent of X given the tree structure. For every $j \in T$, let G_j denote the distribution of labels at node j, and let $\mathcal{G} = \{G_j : j \in T\}$ be the set of label distributions at all the nodes in the tree. Given T and \mathcal{G} , the predictive label distribution at x is $p(y|x,T,\mathcal{G}) = G_{\text{leaf}(x)}$, i.e., the label distribution at the node leaf (x). In this paper, we focus on the case of categorical labels taking values in the set $\{1,\ldots,K\}$, and so we abuse notation and write $G_{j,k}$ for the probability that a point in B_j is labeled k.

We model the collection G_j , for $j \in T$, as a hierarchy of normalized stable processes (NSP) [24]. A NSP prior is a distribution over distributions and is a special case of the Pitman-Yor process (PYP) prior where the concentration parameter is taken to zero [17]. The discount parameter $d \in (0,1)$ controls the variation around the base distribution; if $G_j \sim \text{NSP}(d,H)$, then $\mathbb{E}[G_{jk}] = H_k$ and $\text{Var}[G_{jk}] = (1-d)H_k(1-H_k)$. We use a hierarchical NSP (HNSP) prior over G_j as follows:

$$G_{\epsilon}|H \sim \text{NSP}(d_{\epsilon}, H), \quad \text{and} \quad G_{j}|G_{\mathsf{parent}(j)} \sim \text{NSP}(d_{j}, G_{\mathsf{parent}(j)}).$$
 (3)

This hierarchical prior was first proposed by Wood et al. [24]. Here we take the base distribution H to be the uniform distribution over the K labels, and set $d_j = \exp(-\gamma(\tau_j - \tau_{\mathsf{parent}(j)}))$.

Given training data $\mathcal{D}_{1:N}$, the predictive distribution $p_T(y|x,\mathcal{D}_{1:N})$ is obtained by integrating over \mathcal{G} , i.e., $p_T(y|x,\mathcal{D}_{1:N}) = \mathbb{E}_{\mathcal{G} \sim p_T(\mathcal{G}|\mathcal{D}_{1:N})}[G_{\mathsf{leaf}(x),y}] = \overline{G}_{\mathsf{leaf}(x),y}$, where the posterior $p_T(\mathcal{G}|\mathcal{D}_{1:N}) \propto p_T(\mathcal{G}) \prod_{n=1}^N G_{\mathsf{leaf}(x_n),y_n}$. Posterior inference in the HNSP, i.e., computation of the posterior means $\overline{G}_{\mathsf{leaf}(x)}$, is a special case of posterior inference in the hierarchical PYP (HPYP). In particular, Teh [22] considers the HPYP with multinomial likelihood (in the context of language modeling). The model considered here is a special case of [22]. Exact inference is intractable and hence we resort to approximations. In particular, we use a fast approximation known as the interpolated Kneser-Ney (IKN) smoothing [22], a popular technique for smoothing probabilities in language modeling [13]. The IKN approximation in [22] can be extended in a straightforward fashion to the online setting, and the computational complexity of adding a new training instance is linear in the depth of the tree. We refer the reader to Appendix A for further details.

²Taking the discount parameter to zero leads to a Dirichlet process. Hierarchies of NSPs admit more tractable approximations than hierarchies of Dirichlet processes [24], hence our choice here.

5 Online training and prediction

In this section, we describe the family of distributions $MTx(\lambda, T, \mathcal{D}_{N+1})$, which are used to incrementally add a data point, \mathcal{D}_{N+1} , to a tree T. These updates are based on the conditional Mondrian algorithm [19], specialized to a finite set of points. In general, one or more of the following three operations may be executed while introducing a new data point: (i) introduction of a new split 'above' an existing split, (ii) extension of an existing split to the updated extent of the block and (iii) splitting an existing leaf node into two children. To the best of our knowledge, existing online decision trees use just the third operation, and the first two operations are unique to Mondrian trees. The complete pseudo-code for incrementally updating a Mondrian tree T with a new data point $\mathcal D$ according to $MTx(\lambda, T, \mathcal D)$ is described in the following two algorithms. Figure 2 walks through the algorithms on a toy dataset.

```
Algorithm 3 ExtendMondrianTree(T, \lambda, \mathcal{D})
   1: Input: Tree T = (\mathsf{T}, \boldsymbol{\delta}, \boldsymbol{\xi}, \boldsymbol{\tau}), new training instance \mathcal{D} = (\boldsymbol{x}, y)
  2: ExtendMondrianBlock(T, \lambda, \epsilon, \mathcal{D})
                                                                                                                                                                                                     ⊳ Algorithm 4
Algorithm 4 ExtendMondrianBlock(T, \lambda, j, \mathcal{D})
  1: Set \mathbf{e}^{\ell} = \max(\ell_j^x - x, 0) and \mathbf{e}^u = \max(x - \mathbf{u}_j^x, 0) \Rightarrow \mathbf{e}^{\ell} = \mathbf{e}^u = \mathbf{0}_D if x \in B_j^x 2: Sample E from exponential distribution with rate \sum_d (e_d^{\ell} + e_d^u) \Rightarrow introduce new parent for node j
                  Sample split dimension \delta, choosing d with probability proportional to e_d^{\ell} + e_d^u
  4:
                 Sample split location \xi uniformly from interval [u^x_{j,\delta}, x_{\delta}] if x_{\delta} > u^x_{j,\delta} else [x_{\delta}, \ell^x_{j,\delta}]. Insert a new node \tilde{\jmath} just above node j in the tree, and a new leaf j'', sibling to j, where \delta_{\tilde{\jmath}} = \delta, \, \xi_{\tilde{\jmath}} = \xi, \, \tau_{\tilde{\jmath}} = \tau_{\mathsf{parent}(j)} + E, \, \ell^x_{\tilde{\jmath}} = \min(\ell^x_j, x), \, \mathbf{u}^x_{\tilde{\jmath}} = \max(\mathbf{u}^x_j, x) j'' = \mathsf{left}(\tilde{\jmath}) iff x_{\delta_{\tilde{\jmath}}} \leq \xi_{\tilde{\jmath}}
  5:
  6:
  7:
  8:
                  SampleMondrianBlock(j'', \mathcal{D}, \lambda)
  9:
10: else
                 Update \ell_j^x \leftarrow \min(\ell_j^x, oldsymbol{x}), \mathbf{u}_j^x \leftarrow \max(\mathbf{u}_j^x, oldsymbol{x})
                                                                                                                                                                           \triangleright update extent of node j
11:
                                                                                                        \triangleright return if j is a leaf node, else recurse down the tree
12:
                          if x_{\delta_i} \leq \xi_j then \operatorname{child}(j) = \operatorname{left}(j) else \operatorname{child}(j) = \operatorname{right}(j)
13:
14:
                           ExtendMondrianBlock(T, \lambda, \text{child}(j), \mathcal{D})
                                                                                                                                                           \triangleright recurse on child containing \mathcal{D}
```

In practice, random forest implementations stop splitting a node when all the labels are identical and assign it to be a leaf node. To make our MF implementation comparable, we 'pause' a Mondrian block when all the labels are identical; if a new training instance lies within B_j of a paused leaf node j and has the same label as the rest of the data points in B_j , we continue pausing the Mondrian block. We 'un-pause' the Mondrian block when there is more than one unique label in that block. Algorithms 9 and 10 in the supplementary material discuss versions of SampleMondrianBlock and ExtendMondrianBlock for paused Mondrians.

Prediction using Mondrian tree Let x denote a test data point. If x is already 'contained' in the tree T, i.e., if $x \in B_j^x$ for some leaf $j \in \text{leaves}(\mathsf{T})$, then the prediction is taken to be $\overline{G}_{\text{leaf}(x)}$. Otherwise, we somehow need to incorporate x. One choice is to extend T by sampling T' from $\text{MTx}(\lambda, T, x)$ as described in Algorithm 3, and set the prediction to \overline{G}_j , where $j \in \text{leaves}(\mathsf{T}')$ is the leaf node containing x. A particular extension T' might lead to an overly confident prediction; hence, we average over *every* possible extension T'. This integration can be carried out analytically and the computational complexity is linear in the depth of the tree. We refer to Appendix B for further details.

6 Related work

The literature on random forests is vast and we do not attempt to cover it comprehensively; we provide a brief review here and refer to [6] and [8] for a recent review of random forests in batch and online settings respectively. Classic decision tree induction procedures choose the best split dimension and location from all candidate splits at each node by optimizing some suitable quality criterion (e.g. information gain) in a greedy manner. In a random forest, the individual trees are randomized to de-correlate their predictions. The most common strategies for injecting randomness are (i) bagging [1] and (ii) randomly subsampling the set of candidate splits within each node.

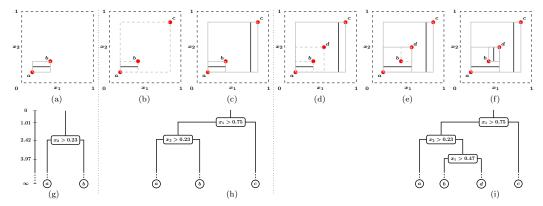


Figure 2: Online learning with Mondrian trees on a toy dataset: We assume that $\lambda = \infty$, D = 2 and add one data point at each iteration. For simplicity, we ignore class labels and denote location of training data with red circles. Figures 2(a), 2(c) and 2(f) show the partitions after the first, second and third iterations, respectively, with the intermediate figures denoting intermediate steps. Figures 2(g), 2(h) and 2(i) show the trees after the first, second and third iterations, along with a shared vertical time axis.

At iteration 1, we have two training data points, labeled as a, b. Figures 2(a) and 2(g) show the partition and tree structure of the Mondrian tree. Note that even though there is a split $x_2 > 0.23$ at time t = 2.42, we commit this split only within B_i^x (shown by the gray rectangle).

At iteration 2, a new data point c is added. Algorithm 3 starts with the root node and recurses down the tree. Algorithm 4 checks if the new data point lies within B_{ϵ}^x by computing the additional extent \mathbf{e}^ℓ and \mathbf{e}^u . In this case, c does not lie within B_{ϵ}^x . Let R_{ab} and R_{abc} respectively denote the small gray rectangle (enclosing a,b) and big gray rectangle (enclosing a,b,c) in Figure 2(b). While extending the Mondrian from R_{ab} to R_{abc} , we could either introduce a new split in R_{abc} outside R_{ab} or extend the split in R_{ab} to the new range. To choose between these two options, we sample the time of this new split: we first sample E from an exponential distribution whose rate is the sum of the additional extent, i.e., $\sum_{d}(e_d^\ell+e_d^u)$, and set the time of the new split to $E+\tau_{\text{parent}(\epsilon)}$. If $E+\tau_{\text{parent}(\epsilon)} \leq \tau_{\epsilon}$, this new split in R_{abc} can precede the old split in R_{ab} and a split is sampled in R_{abc} outside R_{ab} . In Figures 2(c) and 2(h), $E+\tau_{\text{parent}(\epsilon)}=1.01+0\leq 2.42$, hence a new split $x_1>0.75$ is introduced. The farther a new data point x is from B_x^{j} , the higher the rate $\sum_{d}(e_d^\ell+e_d^u)$, and subsequently the higher the probability of a new split being introduced, since $\mathbb{E}[E]=1/(\sum_{d}(e_d^\ell+e_d^u))$. A new split in R_{abc} is sampled such that it is consistent with the existing partition structure in R_{ab} (i.e., the new split cannot slice through R_{ab}).

In the final iteration, we add data point d. In Figure 2(d), the data point d lies within the extent of the root node, hence we traverse to the left side of the root and update B_j^x of the internal node containing $\{a,b\}$ to include d. We could either introduce a new split or extend the split $x_2>0.23$. In Figure 2(e), we extend the split $x_2>0.23$ to the new extent, and traverse to the leaf node in Figure 2(h) containing b. In Figures 2(f) and 2(i), we sample E=1.55 and since $\tau_{\mathsf{parent}(j)}+E=2.42+1.55=3.97 \le \lambda=\infty$, we introduce a new split $x_1>0.47$.

Two popular random forest variants in the batch setting are Breiman-RF [2] and Extremely randomized trees (ERT) [12]. Breiman-RF uses bagging and furthermore, at each node, a random k-dimensional subset of the original D features is sampled. ERT chooses a k dimensional subset of the features and then chooses one split location each for the k features randomly (unlike Breiman-RF which considers all possible split locations along a dimension). ERT does not use bagging. When k=1, the ERT trees are totally randomized and the splits are chosen independent of the labels; hence the ERT-1 method is very similar to MF in the batch setting in terms of tree induction. (Note that unlike ERT, MF uses HNSP to smooth predictive estimates and allows a test point to branch off into its own node.) Perfect random trees (PERT), proposed by Cutler and Zhao [7] for classification problems, produce totally randomized trees similar to ERT-1, although there are some slight differences [12].

Existing online random forests (ORF-Saffari [20] and ORF-Denil [8]) start with an empty tree and grow the tree incrementally. Every leaf of every tree maintains a list of k candidate splits and associated quality scores. When a new data point is added, the scores of the candidate splits at the corresponding leaf node are updated. To reduce the risk of choosing a sub-optimal split based on noisy quality scores, additional hyper parameters such as the minimum number of data points at a leaf node before a decision is made and the minimum threshold for the quality criterion of the best split, are used to assess 'confidence' associated with a split. Once these criteria are satisfied at a leaf node, the best split is chosen (making this node an internal node) and its two children are the new leaf nodes (with their own candidate splits), and the process is repeated. These methods could be

memory inefficient for deep trees due to the high cost associated with maintaining candidate quality scores for the fringe of potential children [8].

There has been some work on incremental induction of decision trees, e.g. incremental CART [5], ITI [23], VFDT [11] and dynamic trees [21], but to the best of our knowledge, these are focused on learning decision trees and have not been generalized to online random forests. We do not compare MF to incremental decision trees, since random forests are known to outperform single decision trees.

Bayesian models of decision trees [4, 9] typically specify a distribution over decision trees; such distributions usually depend on X and lack the projectivity property of the Mondrian process. More importantly, MF performs ensemble model combination and not Bayesian model averaging over decision trees. (See [10] for a discussion on the advantages of ensembles over single models, and [15] for a comparison of Bayesian model averaging and model combination.)

7 Empirical evaluation

The purpose of these experiments is to evaluate the predictive performance (test accuracy) of MF as a function of (i) fraction of training data and (ii) training time. We divide the training data into 100 mini-batches and we compare the performance of online random forests (MF, ORF-Saffari [20]) to batch random forests (Breiman-RF, ERT-k, ERT-1) which are trained on the same fraction of the training data. (We compare MF to dynamic trees as well; see Appendix F for more details.) Our scripts are implemented in Python. We implemented the ORF-Saffari algorithm as well as ERT in Python for timing comparisons. The scripts can be downloaded from the authors' webpages. We did not implement the ORF-Denil [8] algorithm since the predictive performance reported in [8] is very similar to that of ORF-Saffari and the computational complexity of the ORF-Denil algorithm is worse than that of ORF-Saffari. We used the Breiman-RF implementation in *scikit-learn* [16].³

We evaluate on four of the five datasets used in [20] — we excluded the *mushroom* dataset as even very simple logical rules achieve > 99% accuracy on this dataset. We re-scaled the datasets such that each feature takes on values in the range [0, 1] (by subtracting the min value along that dimension and dividing by the range along that dimension, where range $= \max - \min$).

As is common in the random forest literature [2], we set the number of trees M=100. For Mondrian forests, we set the lifetime $\lambda=\infty$ and the HNSP discount parameter $\gamma=10D$. For ORF-Saffari, we set num_epochs = 20 (number of passes through the training data) and set the other hyper parameters to the values used in [20]. For Breiman-RF and ERT, the hyper parameters are set to default values. We repeat each algorithm with five random initializations and report the mean performance. The results are shown in Figure 3. (The * in Breiman-RF* indicates <code>scikit-learn</code> implementation.)

Comparing test accuracy vs fraction of training data on *usps*, *satimages* and *letter* datasets, we observe that **MF achieves accuracy very close to the batch RF versions** (Breiman-RF, ERT-k, ERT-1) trained on the same fraction of the data. **MF significantly outperforms ORF-Saffari trained on the same fraction of training data**. In batch RF versions, the same training data can be used to evaluate candidate splits at a node and its children. However, in the online RF versions (ORF-Saffari and ORF-Denil), incoming training examples are used to evaluate candidate splits just at a current leaf node and new training data are required to evaluate candidate splits every time a new leaf node is created. Saffari et al. [20] recommend multiple passes through the training data to increase the effective number of training samples. In a realistic streaming data setup, where training examples cannot be stored for multiple passes, MF would require significantly fewer examples than ORF-Saffari to achieve the same accuracy.

Comparing test accuracy vs training time on *usps*, *satimages* and *letter* datasets, we observe that **MF** is at least an order of magnitude faster than re-trained batch versions and ORF-Saffari. For ORF-Saffari, we plot test accuracy at the end of every additional pass; hence it contains additional markers compared to the top row which plots results after a single pass. Re-training batch RF using 100 mini-batches is unfair to MF; in a streaming data setup where the model is updated when a new training instance arrives, MF would be significantly faster than the re-trained batch versions.

³The *scikit-learn* implementation uses highly optimized C code, hence we do not compare our runtimes with the *scikit-learn* implementation. The ERT implementation in *scikit-learn* achieves very similar test accuracy as our ERT implementation, hence we do not report those results here.

⁴https://archive.ics.uci.edu/ml/machine-learning-databases/mushroom/agaricus-lepiota.names

Assuming trees are balanced after adding each data point, it can be shown that computational cost of MF scales as $\mathcal{O}(N \log N)$ whereas that of re-trained batch RF scales as $\mathcal{O}(N^2 \log N)$ (Appendix C). Appendix E shows that the average depth of the forests trained on above datasets scales as $\mathcal{O}(\log N)$.

It is remarkable that choosing splits independent of labels achieves competitive classification performance. This phenomenon has been observed by others as well—for example, Cutler and Zhao [7] demonstrate that their PERT classifier (which is similar to batch version of MF) achieves test accuracy comparable to Breiman-RF on many real world datasets. However, in the presence of irrelevant features, methods which choose splits independent of labels (MF, ERT-1) perform worse than Breiman-RF and ERT-k (but still better than ORF-Saffari) as indicated by the results on the *dna* dataset. We trained MF and ERT-1 using just the most relevant 60 attributes amongst the 180 attributes 5 —these results are indicated as MF † and ERT- † in Figure 3. We observe that, as expected, filtering out irrelevant features significantly improves performance of MF and ERT-1.

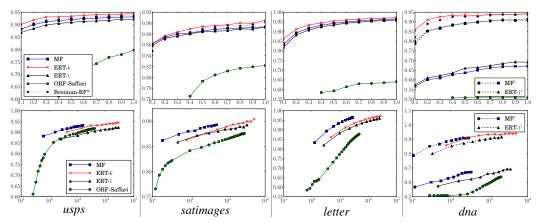


Figure 3: Results on various datasets: y-axis is test accuracy in both rows. x-axis is fraction of training data for the top row and training time (in seconds) for the bottom row. We used the pre-defined train/test split. For usps dataset $D=256, K=10, N_{train}=7291, N_{test}=2007$; for satimages dataset $D=36, K=6, N_{train}=3104, N_{test}=2000$; letter dataset $D=16, K=26, N_{train}=15000, N_{test}=5000$; for dna dataset $D=180, K=3, N_{train}=1400, N_{test}=1186$.

8 Discussion

We have introduced *Mondrian forests*, a novel class of random forests, which can be trained incrementally in an efficient manner. MF significantly outperforms existing online random forests in terms of training time as well as number of training instances required to achieve a particular test accuracy. Remarkably, MF achieves competitive test accuracy to batch random forests trained on the same fraction of the data. MF is unable to handle lots of irrelevant features (since splits are chosen independent of the labels)—one way to use labels to guide splits is via recently proposed Sequential Monte Carlo algorithm for decision trees [14]. The computational complexity of MF is linear in the number of dimensions (since rectangles are represented explicitly) which could be expensive for high dimensional data; we will address this limitation in future work. Random forests have been tremendously influential in machine learning for a variety of tasks; hence lots of other interesting extensions of this work are possible, e.g. MF for regression, theoretical bias-variance analysis of MF, extensions of MF that use hyperplane splits instead of axis-aligned splits.

Acknowledgments

We would like to thank Charles Blundell, Gintare Dziugaite, Creighton Heaukulani, José Miguel Hernández-Lobato, Maria Lomeli, Alex Smola, Heiko Strathmann and Srini Turaga for helpful discussions and feedback on drafts. BL gratefully acknowledges generous funding from the Gatsby Charitable Foundation. This research was carried out in part while DMR held a Research Fellowship at Emmanuel College, Cambridge, with funding also from a Newton International Fellowship through the Royal Society. YWT's research leading to these results was funded in part by the European Research Council under the European Union's Seventh Framework Programme (FP7/2007-2013) ERC grant agreement no. 617411.

⁵https://www.sgi.com/tech/mlc/db/DNA.names

References

- [1] L. Breiman. Bagging predictors. Mach. Learn., 24(2):123–140, 1996.
- [2] L. Breiman. Random forests. *Mach. Learn.*, 45(1):5–32, 2001.
- [3] R. Caruana and A. Niculescu-Mizil. An empirical comparison of supervised learning algorithms. In *Proc. Int. Conf. Mach. Learn. (ICML)*, 2006.
- [4] H. A. Chipman, E. I. George, and R. E. McCulloch. Bayesian CART model search. *J. Am. Stat. Assoc.*, pages 935–948, 1998.
- [5] S. L. Crawford. Extensions to the CART algorithm. Int. J. Man-Machine Stud., 31(2):197–217, 1989.
- [6] A. Criminisi, J. Shotton, and E. Konukoglu. Decision forests: A unified framework for classification, regression, density estimation, manifold learning and semi-supervised learning. *Found. Trends Comput. Graphics and Vision*, 7(2–3):81–227, 2012.
- [7] A. Cutler and G. Zhao. PERT Perfect Random Tree Ensembles. *Comput. Sci. and Stat.*, 33: 490–497, 2001.
- [8] M. Denil, D. Matheson, and N. de Freitas. Consistency of online random forests. In *Proc. Int. Conf. Mach. Learn. (ICML)*, 2013.
- [9] D. G. T. Denison, B. K. Mallick, and A. F. M. Smith. A Bayesian CART algorithm. *Biometrika*, 85(2):363–377, 1998.
- [10] T. G. Dietterich. Ensemble methods in machine learning. In *Multiple classifier systems*, pages 1–15. Springer, 2000.
- [11] P. Domingos and G. Hulten. Mining high-speed data streams. In *Proc. 6th ACM SIGKDD Int. Conf. Knowl. Discov. Data Min. (KDD)*, pages 71–80. ACM, 2000.
- [12] P. Geurts, D. Ernst, and L. Wehenkel. Extremely randomized trees. *Mach. Learn.*, 63(1):3–42, 2006.
- [13] J. T. Goodman. A bit of progress in language modeling. Comput. Speech Lang., 15(4):403–434, 2001.
- [14] B. Lakshminarayanan, D. M. Roy, and Y. W. Teh. Top-down particle filtering for Bayesian decision trees. In *Proc. Int. Conf. Mach. Learn. (ICML)*, 2013.
- [15] T. P. Minka. Bayesian model averaging is not model combination. MIT Media Lab note. http://research.microsoft.com/en-us/um/people/minka/papers/bma.html, 2000.
- [16] F. Pedregosa, G. Varoquaux, A. Gramfort, V. Michel, B. Thirion, O. Grisel, M. Blondel, P. Prettenhofer, R. Weiss, V. Dubourg, J. Vanderplas, A. Passos, D. Cournapeau, M. Brucher, M. Perrot, and E. Duchesnay. Scikit-learn: Machine Learning in Python. *J. Mach. Learn. Res.*, 12:2825–2830, 2011.
- [17] J. Pitman. Combinatorial stochastic processes, volume 32. Springer, 2006.
- [18] D. M. Roy. *Computability, inference and modeling in probabilistic programming*. PhD thesis, Massachusetts Institute of Technology, 2011. http://danroy.org/papers/Roy-PHD-2011.pdf.
- [19] D. M. Roy and Y. W. Teh. The Mondrian process. In *Adv. Neural Inform. Proc. Syst. (NIPS)*, volume 21, pages 27–36, 2009.
- [20] A. Saffari, C. Leistner, J. Santner, M. Godec, and H. Bischof. On-line random forests. In *Computer Vision Workshops (ICCV Workshops)*. IEEE, 2009.
- [21] M. A. Taddy, R. B. Gramacy, and N. G. Polson. Dynamic trees for learning and design. *J. Am. Stat. Assoc.*, 106(493):109–123, 2011.
- [22] Y. W. Teh. A hierarchical Bayesian language model based on Pitman–Yor processes. In *Proc.* 21st Int. Conf. on Comp. Ling. and 44th Ann. Meeting Assoc. Comp. Ling., pages 985–992. Assoc. for Comp. Ling., 2006.
- [23] P. E. Utgoff. Incremental induction of decision trees. *Mach. Learn.*, 4(2):161–186, 1989.
- [24] F. Wood, C. Archambeau, J. Gasthaus, L. James, and Y. W. Teh. A stochastic memoizer for sequence data. In *Proc. Int. Conf. Mach. Learn. (ICML)*, 2009.

Mondrian Forests: Efficient Online Random Forests Supplementary Material

A Posterior inference and prediction using the HNSP

Recall that we use a hierarchical Bayesian approach to specify a smooth label distribution $p_T(y|x,\mathcal{D}_{1:N})$ for each tree T. The label prediction at a test point x will depend on where x falls relative to the existing data in the tree T. In this section, we assume that x lies within one of the leaf nodes in T, i.e., $x \in B^x_{\text{leaf}(x)}$, where $\text{leaf}(x) \in \text{leaves}(T)$. If x does not lie within any of the leaf nodes in T, i.e., $x \notin \bigcup_{j \in \text{leaves}(T)} B^x_j$, one could extend the tree by sampling T' from $\text{MTx}(\lambda, T, x)$, such that x lies within a leaf node in T' and apply the procedure described below using the extended tree T'. Appendix B describes this case in more detail.

Given training data $\mathcal{D}_{1:N}$, a Mondrian tree T and the hierarchical prior over \mathcal{G} , the predictive label distribution $p_T(y|\mathbf{x},\mathcal{D}_{1:N})$ is obtained by integrating over \mathcal{G} , i.e.

$$p_T(y|\boldsymbol{x}, \mathcal{D}_{1:N}) = \mathbb{E}_{\mathcal{G} \sim p_T(\mathcal{G}|\mathcal{D}_{1:N})}[G_{\mathsf{leaf}(\boldsymbol{x}),y}] = \overline{G}_{\mathsf{leaf}(\boldsymbol{x}),y}.$$

Hence, the prediction is given by $\overline{G}_{\mathsf{leaf}(x)}$, the posterior mean at $\mathsf{leaf}(x)$. The posterior mean $\overline{G}_{\mathsf{leaf}(x)}$ can be computed using existing techniques, which we review in the rest of this section.

Posterior inference in the HNSP is a special case of posterior inference in hierarchical PYP (HPYP). Teh [22] considers the HPYP with multinomial likelihood (in the context of language modeling)—the model considered here (HNSP with multinomial likelihood) is a special case of [22]. Hence, we just sketch the high level picture and refer the reader to [22] for further details. We first describe posterior inference given N data points $\mathcal{D}_{1:N}$ (batch setting), and later explain how to adapt inference to the online setting. Finally, we describe the computation of the predictive posterior distribution.

Batch setting

Algorithm 5 InitializePosteriorCounts(*j*)

```
1: For all k, set c_{jk} = \#\{n \in N(j) : y_n = k\}
2:
    Initialize j' = j
3:
     while True do
          if j' \notin leaves(T) then
4:
               For all k, set c_{j'k} = \mathsf{tab}_{\mathsf{left}(j'),k} + \mathsf{tab}_{\mathsf{right}(j'),k}
5:
          For all k, set tab_{i'k} = min(c_{i'k}, 1)
                                                                                                          ⊳ IKN approximation
6:
          if j' = \epsilon then
7:
8:
               return
9:
               j' \leftarrow \mathsf{parent}(j')
10:
```

Posterior inference: online setting

It is straightforward to extend inference to the online setting. Adding a new data point $\mathcal{D}=(x,y)$ affects only the counts along the path from the root to the leaf node of that data point. We update the counts in a bottom-up fashion, starting at the leaf node containing the data point, leaf(x). Due to the nature of the IKN approximation, we can stop at the internal node j where $c_{j,y}=1$ and need not traverse up till the root. This procedure is summarized in Algorithm 6.

Algorithm 6 UpdatePosteriorCounts(j, y)

```
1: c_{jy} \leftarrow c_{jy} + 1
2: Initialize j' = j
      while True do
4:
           if tab_{j'y} = 1 then
                                                                               > none of the counts above need to be updated
                 return
5:
6:
                 if j' \notin leaves(T) then
7:
                       c_{j'y} = \mathsf{tab}_{\mathsf{left}(j'),y} + \mathsf{tab}_{\mathsf{right}(j'),y}
8:
                 \mathsf{tab}_{j'y} = \mathsf{min}(c_{j'y}, 1)
                                                                                                                     ⊳ IKN approximation
                 if j' = \epsilon then
10:
                       return
11:
12:
                       j' \leftarrow \mathsf{parent}(j')
13:
```

Predictive posterior computation Given the counts $c_{j,k}$ and table assignments $\mathsf{tab}_{j,k}$, the predictive probability (i.e., posterior mean) at node j can be computed recursively as follows:

$$\overline{G}_{jk} = \begin{cases} \frac{c_{j,k} - d_j \mathsf{tab}_{j,k}}{c_{j,\cdot}} + \frac{d_j \mathsf{tab}_{j,\cdot}}{c_{j,\cdot}} \overline{G}_{\mathsf{parent}(j),k} & c_{j,\cdot} > 0, \\ \overline{G}_{\mathsf{parent}(j),k} & c_{j,\cdot} = 0, \end{cases}$$
(4)

where $c_{j,\cdot} = \sum_k c_{j,k}$, $\mathsf{tab}_{j,\cdot} = \sum_k \mathsf{tab}_{j,k}$, and $d_j := \exp\left(-\gamma(\tau_j - \tau_{\mathsf{parent}(j)})\right)$ is the discount for node j, defined in Section 4. Informally, the discount interpolates between the counts c and the prior. If the discount $d_j \approx 1$, then \overline{G}_j is more like its parent $\overline{G}_{\mathsf{parent}(j)}$. If $d_j \approx 0$, then \overline{G}_j weights the counts more. These predictive probabilities can be computed in a single top-down pass as shown in Algorithm 7.

Algorithm 7 ComputePosteriorPredictiveDistribution (T, \mathcal{G})

```
1: Description of top-down pass to compute posterior predictive distribution given by (4)
2: \triangleright \overline{G}_{jk} denotes the posterior probability of y = k at node j
3: Initialize the ordered set J = \{\epsilon\}
     while J not empty do
5:
          Pop the first element of J
          6:
7:
          Set d = \exp(-\gamma(\tau_j - \tau_{\mathsf{parent}(j)}))
8:
         For all k, set \overline{G}_{jk} = c_{j,\cdot}^{-1} \left( c_{j,k} - d \operatorname{tab}_{j,k} + d \operatorname{tab}_{j,\cdot} \overline{G}_{\operatorname{parent}(j),k} \right)
9:
           if j \notin leaves(T) then
10:
                Append left(j) and right(j) to the end of the ordered set J
11:
```

B Prediction using Mondrian tree

Let x denote a test data point. We are interested in the predictive probability of y at x, denoted by $p_T(y|x, \mathcal{D}_{1:N})$. As in typical decision trees, the process involves a top-down tree traversal, starting from the root. If x is already 'contained' in the tree T, i.e., if $x \in B_j^x$ for some leaf $j \in \text{leaves}(T)$, then the prediction is taken to be $\overline{G}_{\text{leaf}(x)}$, which is computed as described in Appendix A. Otherwise,

we somehow need to incorporate x. One choice is to extend T by sampling T' from $MTx(\lambda, T, x)$ as described in Algorithm 3, and set the prediction to \overline{G}_j , where $j \in \text{leaves}(\mathsf{T}')$ is the leaf node containing x. A particular extension T' might lead to an overly confident prediction; hence, we average over *every* possible extension T'. This expectation can be carried out analytically, using properties of the Mondrian process, as we show below.

Let ancestors(j) denote the set of all ancestors of node j. Let $path(j) = \{j\} \cup ancestors(j)$, that is, the set of all nodes along the ancestral path from j to the root. Recall that leaf(x) is the unique leaf node in T such that $x \in B_{leaf(x)}$. If the test point $x \in B_{leaf(x)}^x$ (i.e., x lies within the 'gray rectangle' at the leaf node), it can never branch off; else, it can branch off at one or more points along the path from the root to leaf(x). More precisely, if x lies outside B_j^x at node j, the probability that x will branch off into its own node at node j, denoted by $p_j^s(x)$, is equal to the probability that a split exists in B_j outside B_j^x , which is

$$p_j^s(\boldsymbol{x}) = 1 - \exp \left(-\Delta_j \eta_j(\boldsymbol{x}) \right), \quad \text{where } \eta_j(\boldsymbol{x}) = \sum_d \left(\max(x_d - u_{jd}^x, 0) + \max(\ell_{jd}^x - x_d, 0) \right),$$

and $\Delta_j = \tau_j - \tau_{\mathsf{parent}(j)}$. Note that $p_j^s(\boldsymbol{x}) = 0$ if \boldsymbol{x} lies within B_j^x (i.e., if $\ell_{jd}^x \leq x_d \leq u_{jd}^x$ for all d). The probability of \boldsymbol{x} not branching off before reaching node j is given by $\prod_{j' \in \mathsf{ancestors}(j)} (1 - p_{j'}^s(\boldsymbol{x}))$.

If $x \in B^x_{\mathsf{leaf}(x)}$, the prediction is given by $\overline{G}_{\mathsf{leaf}(x)}$. If there is a split in B_j outside B^x_j , let $\tilde{\jmath}$ denote the new parent of j and $\mathsf{child}(\tilde{\jmath})$ denote the child node containing just the test data point,; in this case, the prediction is $\overline{G}_{\mathsf{child}(\tilde{\jmath})}$. Averaging over the location where the test point branches off, we obtain

$$p_T(y|\boldsymbol{x}, \mathcal{D}_{1:N}) = \sum_{j \in \mathsf{path}(\mathsf{leaf}(\boldsymbol{x}))} \Big(\prod_{j' \in \mathsf{ancestors}(j)} (1 - p_{j'}^s(\boldsymbol{x})) \Big) F_j(\boldsymbol{x}), \tag{5}$$

where

$$F_{j}(\boldsymbol{x}) = p_{j}^{s}(\boldsymbol{x}) \mathbb{E}_{\Delta_{\tilde{j}}} \left[\overline{G}_{\mathsf{child}(\tilde{j})} \right] + \mathbb{1}[j = \mathsf{leaf}(\boldsymbol{x})] (1 - p_{j}^{s}(\boldsymbol{x})) \overline{G}_{\mathsf{leaf}(\boldsymbol{x})}. \tag{6}$$

The second term in $F_j(x)$ needs to be computed only for the leaf node leaf(x) and is simply the posterior mean of $G_{\mathsf{leaf}(x)}$ weighted by $1-p_{\mathsf{leaf}(x)}^s(x)$. The posterior mean of $G_{\mathsf{leaf}(x)}$, given by $\overline{G}_{\mathsf{leaf}(x)}$, can be computed using (4). The first term in $F_j(x)$ is simply the posterior mean of $G_{\mathsf{child}(\bar{\jmath})}$, averaged over $\Delta_{\bar{\jmath}}$, weighted by $p_j^s(x)$. Since no labels are observed in $\mathsf{child}(\bar{\jmath})$, $c_{\mathsf{child}(\bar{\jmath})}$, =0, hence from (4), we have $\overline{G}_{\mathsf{child}(\bar{\jmath})} = \overline{G}_{\bar{\jmath}}$. We compute $\overline{G}_{\bar{\jmath}}$ using (4). We average over $\Delta_{\bar{\jmath}}$ due to the fact that the discount in (4) for the node $\bar{\jmath}$ depends on $\tau_{\bar{\jmath}} - \tau_{\mathsf{parent}(\bar{\jmath})} = \Delta_{\bar{\jmath}}$. To average over all valid split times $\tau_{\bar{\jmath}}$, we compute expectation w.r.t. $\Delta_{\bar{\jmath}}$ which is distributed according to a truncated exponential with rate $\eta_j(x)$, truncated to the interval $[0, \Delta_j]$.

The procedure for computing $p_T(y|\mathbf{x}, \mathcal{D}_{1:N})$ for any $\mathbf{x} \in \mathbb{R}^D$ is summarized in Algorithm 8. The predictive probability assigned by a Mondrian forest is the average of the predictive probability of the M trees, i.e., $\frac{1}{M} \sum_m p_{T_m}(y|\mathbf{x}, \mathcal{D}_{1:N})$.

C Computational complexity

We discuss the computational complexity associated with a single Mondrian tree. The complexity of a forest is simply M times that of a single tree; however, this computation can be trivially parallelized since there is no interaction between the trees. Assume that the N data points are processed one by one. Assuming the data points form a balanced binary tree after each update, the computational cost of processing the n^{th} data point is at most $\mathcal{O}(\log n)$ (add the data point into its own leaf, update posterior counts for HNSP in bottom-up pass from leaf to root). The overall cost to process N data points is $\mathcal{O}(\sum_{n=1}^N \log n) = \mathcal{O}(\log N!)$, which for large N tends to $\mathcal{O}(N \log N)$ (using Stirling approximation for the factorial function). For offline RF and ERT, the expected complexity with n data points is $\mathcal{O}(n \log n)$. The complexity of the re-trained version is $\mathcal{O}(\sum_{n=1}^N n \log n) = \mathcal{O}(\log \prod_{n=1}^N n^n)$, which for large N tends to $\mathcal{O}(N^2 \log N)$ (using asymptotic expansion of the hyper factorial function).

⁶The superscript s in $p_j^s(x)$ is used to denote the fact that this split 'separates' the test data point x into its own leaf node.

```
Algorithm 8 Predict (T, x)
```

```
1: \triangleright Description of prediction using a Mondrian tree, given by (5)
2: Initialize j=\epsilon and p_{\mathsf{NotSeparatedYet}}=1
3: Initialize \mathbf{s} = \mathbf{0}_K
                                                                    \triangleright s is K-dimensional vector where s_k = p_T(y = k | \boldsymbol{x}, \mathcal{D}_{1:N})
4:
      while True do
             Set \Delta_j = \tau_j - \tau_{\mathsf{parent}(j)} and \eta_j(\boldsymbol{x}) = \sum_d \left( \mathsf{max}(x_d - u_{id}^x, 0) + \mathsf{max}(\ell_{id}^x - x_d, 0) \right)
5:
             Set p_i^s(\boldsymbol{x}) = 1 - \exp(-\Delta_i \eta_i(\boldsymbol{x}))
 7:
             if p_i^s(\mathbf{x}) > 0 then
                    \triangleright Let x branch off into its own node child(\tilde{j}), creating a new node \tilde{j} which is the parent
 8:
       of j and \operatorname{child}(\tilde{j}). \overline{G}_{\operatorname{child}(\tilde{j})} = \overline{G}_{\tilde{j}} from (4) since c_{\operatorname{child}(\tilde{j}), \cdot} = 0.
                    Compute expected discount \bar{d}=\mathbb{E}_{\Delta}[\exp(-\gamma\Delta)] where \Delta is drawn from a truncated
9:
       exponential with rate \eta_i(\mathbf{x}), truncated to the interval [0, \Delta_i].
10:
                     For all k, set c_{\tilde{j},k} = \mathsf{tab}_{\tilde{j},k} = \mathsf{min}(c_{j,k},1)
                     For all k, set \overline{G}_{\tilde{j}k} = c_{\tilde{j},\cdot}^{-1} \left( c_{\tilde{j},k} - \bar{d} \operatorname{tab}_{\tilde{j},k} + \bar{d} \operatorname{tab}_{\tilde{j},\cdot} \overline{G}_{\operatorname{parent}(\tilde{j}),k} \right) \triangleright Algorithm 7 \ and (6)
11:
                     For all k, update s_k \leftarrow s_k + p_{\mathsf{NotSeparatedYet}} \ p_i^s(\boldsymbol{x}) \overline{G}_{\tilde{\jmath}k}
12:
              if i \in leaves(T) then
13:
14:
                     For all k, update s_k \leftarrow s_k + p_{\text{NotSeparatedYet}}(1 - p_i^s(\boldsymbol{x}))\overline{G}_{jk}
                                                                                                                                         ⊳ Algorithm 7 and (6)
15:
                     return predictive probability s where s_k = p_T(y = k | \boldsymbol{x}, \mathcal{D}_{1:N})
16:
17:
                     p_{\mathsf{NotSeparatedYet}} \leftarrow p_{\mathsf{NotSeparatedYet}}(1-p_i^s({m{x}}))
18:
                     if x_{\delta_i} \leq \xi_j then j \leftarrow \mathsf{left}(j) else j \leftarrow \mathsf{right}(j)
                                                                                                                  \triangleright recurse to the child where x lies
```

D Pseudocode for paused Mondrians

In this section, we discuss versions of SampleMondrianBlock and ExtendMondrianBlock for paused Mondrians. For completeness, we also provide the updates necessary for the IKN approximation.

Algorithm 9 SampleMondrianBlock $(j, \mathcal{D}_{N(j)}, \lambda)$ version that depends on labels

```
1: Add j to T
2: For all d, set \ell_{id}^x = \min(\boldsymbol{X}_{N(i),d}), u_{id}^x = \max(\boldsymbol{X}_{N(i),d})
                                                                                            ⊳ dimension-wise min and max
     if AllLabelsIdentical(Y_{N(i)}) then
4:
          Set \tau_i = \lambda
                                                                                                              ⊳ pause Mondrian
5:
    else
          Sample E from exponential distribution with rate \sum_d (u^x_{id} - \ell^x_{id})
6:
7:
          Set \tau_j = \tau_{\mathsf{parent}(j)} + E
    if \tau_j < \lambda then
          Sample split dimension \delta_j with probability of choosing d proportional to u^x_{jd} - \ell^x_{jd}
9:
           Sample split location \xi_j along dimension \delta_j from an uniform distribution over \mathcal{U}[\ell^x_{id}, u^x_{id}]
10:
           Set N(\mathsf{left}(j)) = \{n \in N(j) : \boldsymbol{X}_{n,\delta_j} \le \xi_j\} and N(\mathsf{right}(j)) = \{n \in N(j) : \boldsymbol{X}_{n,\delta_j} > \xi_j\}
11:
12:
           SampleMondrianBlock(left(j), \mathcal{D}_{N(\text{left}(j))}, \lambda)
13:
           SampleMondrianBlock(right(j), \mathcal{D}_{N(right(j))}, \lambda)
14:
15:
           Set \tau_i = \lambda and add j to leaves(T)
                                                                                                                \triangleright j is a leaf node
                                                                                                                    ⊳ Algorithm 5
           InitializePosteriorCounts(j)
16:
```

Algorithm 10 ExtendMondrianBlock $(T, \lambda, j, \mathcal{D})$ version that depends on labels

```
1: if AllLabelsIdentical(Y_{N(j)}) then
                                                                                                                                                        ⊳ paused Mondrian leaf
                Update extent \ell_j^x \leftarrow \min(\ell_j^x, x), \mathbf{u}_j^x \leftarrow \max(\mathbf{u}_j^x, x)
Append \mathcal{D} to \mathcal{D}_{N(x)}
 2:
                Append \mathcal{D} to \mathcal{D}_{N(j)}
 3:
                                                                                                                               \triangleright append x to X_{N(i)} and y to Y_{N(i)}
                if y = \operatorname{unique}(Y_{N(j)}) then
 4:
 5:
                       UpdatePosteriorCounts(j, y)
                                                                                                                                                                             ⊳ Algorithm 6
                        return
 6:
                                                                                                                                                                   ⊳ continue pausing
 7:
                else
 8:
                       Remove j from leaves(T)
                        SampleMondrianBlock(j, \mathcal{D}_{N(j)}, \lambda)
 9:
                                                                                                                                                             ⊳ un-pause Mondrian
10:
         else
                Set \mathbf{e}^{\ell} = \max(\boldsymbol{\ell}_{j}^{x} - \boldsymbol{x}, 0) and \mathbf{e}^{u} = \max(\boldsymbol{x} - \mathbf{u}_{j}^{x}, 0) \Rightarrow \mathbf{e}^{\ell} = \mathbf{e}^{u} = \mathbf{0}_{D} if \boldsymbol{x} \in B_{j}^{x}
Sample E from exponential distribution with rate \sum_{j} (e_{j}^{\ell} + e_{j}^{u})
11:
                Sample E from exponential distribution with rate \sum_d (e^\ell_d + e^u_d) if \tau_{\texttt{parent}(i)} + E < \tau_i then \Rightarrow introduce new parent for node j
12:
13:
                        Create new Mondrian block \tilde{\jmath} where \ell^x_{\tilde{\jmath}} = \min(\ell^x_j, x) and \mathbf{u}^x_{\tilde{\jmath}} = \max(\mathbf{u}^x_j, x)
14:
                        Create new Mondrian block j where s_j Sample \delta_{\tilde{\jmath}} with \Pr(\delta_{\tilde{\jmath}}=d) proportional to e_d^\ell+e_d^u if x_{\delta_{\tilde{\jmath}}}>u_{\tilde{\jmath},\delta_{\tilde{\jmath}}}^x, then sample \xi_{\tilde{\jmath}} from \mathcal{U}[u_{j,\delta_{\tilde{\jmath}}}^x,x_{\delta_{\tilde{\jmath}}}], else sample \xi_{\tilde{\jmath}} from \mathcal{U}([x_{\delta_{\tilde{\jmath}}},\ell_{j,\delta_{\tilde{\jmath}}}^x]) \triangleright set \tilde{\jmath} as the new root
15:
16:
17:
18:
                                \epsilon \leftarrow \tilde{\jmath}
                         else
19:
                                                                                                                                                  \triangleright set \tilde{j} as child of parent(j)
                                if j = \mathsf{left}(\mathsf{parent}(j)), then \mathsf{left}(\mathsf{parent}(j)) \leftarrow \tilde{\jmath}, else \mathsf{right}(\mathsf{parent}(j)) \leftarrow \tilde{\jmath}
20:
21:
                        if x_{\delta_{\tilde{i}}} > \xi_{\tilde{i}} then
                                Set left(\tilde{j}) = j and SampleMondrianBlock(right(\tilde{j}), \mathcal{D}, \lambda) \triangleright create new leaf for x
22:
23:
                         else
24:
                                Set right(\tilde{j}) = j and SampleMondrianBlock(left(\tilde{j}), \mathcal{D}, \lambda) \triangleright create new leaf for x
25:
                         Update \ell_i^x \leftarrow \min(\ell_i^x, \boldsymbol{x}), \mathbf{u}_i^x \leftarrow \max(\mathbf{u}_i^x, \boldsymbol{x})
                                                                                                                                                      \triangleright update extent of node j
26:
27:
                        if j \notin leaves(T) then
                                                                                            \triangleright return if j is a leaf node, else recurse down the tree
                                if x_{\delta_i} \leq \xi_j then \operatorname{child}(j) = \operatorname{left}(j) else \operatorname{child}(j) = \operatorname{right}(j)
28:
29:
                                ExtendMondrianBlock(T, \lambda, \text{child}(j), \mathcal{D})
                                                                                                                                        \triangleright recurse on child containing x
```

E Depth of trees

We computed the average depth of the trees in the forest, where depth of a leaf node is weighted by fraction of data points at that leaf node. The hyper-parameter settings and experimental setup are described in Section 7. Table 1 reports the average depth (and standard deviations) for Mondrian forests trained on different datasets. The values suggest that the depth of the forest scales as $\log N$ rather than N.

Dataset	N_{train}	$\log_2 N_{train}$	depth
usps	7291	12.8	19.1 ± 1.3
satimages	3104	11.6	17.4 ± 1.6
letter	15000	13.9	23.2 ± 1.8
dna	1400	10.5	12.0 ± 0.3

Table 1: Average depth of Mondrian forests trained on different datasets.

F Comparison to dynamic trees

Dynamic trees [21] approximate the Bayesian posterior over decision trees in an online fashion. Specifically, dynamic trees maintain a particle approximation to the true posterior; the prediction at a test point is a weighted average of the predictions made by the individual particles. While this averaging procedure appears similar to online random forests at first sight, there is a key difference: MF (and other random forests) performs ensemble model combination whereas dynamic trees use Bayesian model averaging. In the limit of infinite data, the Bayesian posterior would converge to a

single tree [15], whereas MF would still average predictions over multiple trees. Hence, we expect MF to outperform dynamic trees in scenarios where a single decision tree is insufficient to explain the data.

To experimentally validate our hypothesis, we evaluate the empirical performance of dynamic trees using the dynaTree⁷ R package provided by the authors of the paper. Note that while dynamic trees can use 'linear leaves' (strong since prediction at a leaf depends on X) or 'constant leaves' for regression tasks, they use 'multinomial leaves' for classification tasks which corresponds to a 'weak learner'. We set the number of particles to 100 (equals the number of trees used in MF) and the number of passes, R=2 (their code does not support R=1) and set the remaining parameters to their default values. Fig. 4 compares the performance of dynamic trees to MF and other random forest variants. (The performance of all methods other than dynamic trees is identical to that of Fig. 3.)

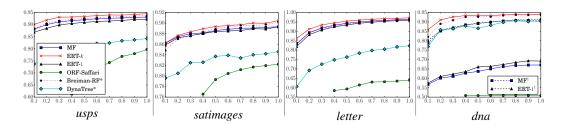


Figure 4: Results on various datasets: y-axis is test accuracy in both rows. x-axis is fraction of training data. The setup is identical to that of Fig. 3. MF achieves significantly higher test accuracies than dynamic trees on usps, satimages and letter datasets and MF[†] achieves similar test accuracy as dynamic trees on the dna dataset.

We observe that MF achieves significantly higher test accuracies than dynamic trees on *usps*, *satimages* and *letter* datasets. On *dna* dataset, dynamic trees outperform MF (indicating the usefulness of using labels to guide splits) — however, MF with feature selection (MF †) achieves similar performance as dynamic trees. All the batch random forest methods are superior to dynamic trees which suggests that decision trees are not sufficient to explain these real world datasets and that model combination is helpful.

⁷http://cran.r-project.org/web/packages/dynaTree/index.html