Why Aren't Bootstrapped Neural Networks Better?

Jeremy Nixon

Google Research, Brain Team jeremynixon@google.com

Dustin Tran

Google Research, Brain Team trandustin@google.com

Balaji Lakshminarayanan Google Research, Brain Team balajiln@google.com

Abstract

Ensemble methods have consistently reached state of the art across predictive, uncertainty, and out-of-distribution robustness benchmarks. One of the most popular ways to construct an ensemble is to independently train each model on a resampled (bootstrapped) version of the dataset. Bootstrapping is popular in the literature on decision trees and frequentist statistics, with strong theoretical guarantees, but it is not used often in practice for deep neural networks. We investigate a common hypothesis for bootstrap's weak performance—percentage of unique points in the subsampled dataset. We find that even when adjusting for it, bootstrap ensembles of deep neural networks yield no benefit over simpler baselines. This brings to question the role of data randomization in deep learning.

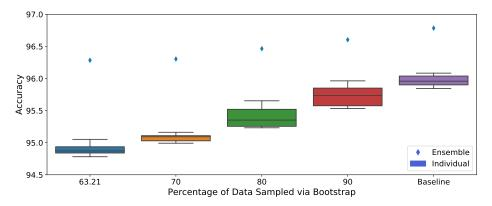


Figure 1: Bootstrap ensemble of Wide ResNet 28-10 for CIFAR-10. Box plots display the 10 individual models in the ensemble. With bootstrap, each model trains on only 63.21% unique elements of the original dataset, leading to poor performance. Even if we resample the dataset until a certain percentage, we can only recover the baseline and not improve it. This suggests that bootstrap's data randomization may not yield any benefit for deep learning.

1 Introduction

Let $x_n \in \mathbb{R}^D$ denote D-dimensional features and $y_n \in [1, \dots, K]$ denote the corresponding class label. Assume we have a parametric model $p(y|x, \theta)$ for the conditional distribution, and a prior $p(\theta)$ over parameters. The Bayesian posterior over parameters is given by

$$p(\boldsymbol{\theta}|\{\boldsymbol{x}_n, y_n\}_{n=1}^N) \propto p(\boldsymbol{\theta}) \prod_{n=1}^N p(y_n|\boldsymbol{x}_n, \boldsymbol{\theta}).$$
 (1)

Computing the posterior over θ is computationally challenging when $p(y_n|x_n,\theta)$ is parametrized using a deep neural network. While computing the posterior is challenging, it is usually easy to

1st I Can't Believe It's Not Better Workshop (ICBINB@NeurIPS 2020), Vancouver, Canada.

compute the MAP solution, which corresponds to the mode of the posterior. The MAP solution can be written as the minimizer of the following loss (negative log likelihood + negative log prior):

$$L(\boldsymbol{\theta}, \{\boldsymbol{x}_n, y_n\}_{n=1}^N) = -\log p(\boldsymbol{\theta}) - \sum_{n=1}^N \log p(y_n | \boldsymbol{x}_n, \boldsymbol{\theta}).$$
 (2)

$$\hat{\boldsymbol{\theta}}_{\mathsf{MAP}} = \arg\min_{\boldsymbol{\theta}} L(\boldsymbol{\theta}, \{\boldsymbol{x}_n, y_n\}_{n=1}^N). \tag{3}$$

The MAP solution is computationally efficient, but only gives a point estimate and not a distribution over parameters. There are two popular ways to extend MAP to get multiple solutions:

- Multiple random seeds: Initialize at M different values for each ensemble member, possibly with different minibatch ordering, and repeat the minimization in equation 2. This can produce M different solutions if the loss is non-convex.
- Bootstrap aggregation a.k.a. Bagging [Breiman, 1996]: Train members on M different bootstrap samples of the original dataset.

Concretely, bagging first samples a "bootstrap dataset" of N points with replacement from the original training set of N unique points, and then trains a neural network on this resampled dataset. Conceptually, it is equivalent to drawing a set of instance weights $\boldsymbol{w} = [w_1, \dots, w_N]$ from a Multinomial distribution N times with mean parameter [1/N, ..., 1/N]. Note that $\sum_n w_n = N$.

Training a neural network on the bootstrap dataset is equivalent to minimizing a weighted loss:

$$L(\boldsymbol{\theta}, \{\boldsymbol{x}_n, y_n\}_{n=1}^N, \boldsymbol{w}) = -\log p(\boldsymbol{\theta}) - \sum_{n=1}^N w_n \log p(y_n | \boldsymbol{x}_n, \boldsymbol{\theta}). \tag{4}$$

$$\hat{\boldsymbol{\theta}}_{\mathsf{WMAP}} = \operatorname*{arg\,min}_{\boldsymbol{\theta}} L(\boldsymbol{\theta}, \{\boldsymbol{x}_n, y_n\}_{n=1}^N, \boldsymbol{w}). \tag{5}$$

where $\hat{\theta}_{WMAP}$ denotes the "weighted MAP" solution. Note that setting $w_n = 1 \forall n$ in equation 4 recovers the usual unweighted case in equation 2.

Bootstrap is theoretically well-motivated [Efron, 1992] and popular in the literature on both ensembles of decision trees (cf. random forests [Breiman, 2001]) and in uncertainty estimation for calibrated confidence intervals, but it has been found to hurt performance for ensembles of deep neural networks. Lakshminarayanan et al. [2017], Lee et al. [2015] report that using the entire dataset for all the networks in the ensemble, which corresponds to a fixed value of $\mathbf{w} = [1, \dots, 1]$, works better than training the individual networks on bootstrap versions of the original dataset. Lakshminarayanan et al. [2017] hypothesize that the poor empirical performance could be due to the fact that the bootstrap sample only contains 63.2% of unique points. Earlier work on random forests such as Breiman's random forests [Breiman, 2001] also used bootstrap, while later work such as extremely randomized trees (ERT) [Geurts et al., 2006] found that bootstrap was not necessary when using other sources of randomization.

We investigate this hypothesis by implementing an extension of bootstrap that increases the percentage of unique points. We then evaluate the ensembles' accuracy and calibration on MNIST, Fashion-MNIST, CIFAR-10, and CIFAR-100. We find that increasing the percentage does improve bootstrap's performance. But even when close to using 100% unique points, bootstrap does not provide any improvements over simpler baselines that omit data resampling. This brings to question the role of bootstrap in deep learning, suggesting other forms of randomness may be more important: core subspaces of the weights [Izmailov et al., 2020, Wen et al., 2020], function space [Hafner et al., 2018], or hyperparameter and architecture space [Wenzel et al., 2020, Zaidi et al., 2020].

2 Experiments

We evaluate a Wide-Resnet [Zagoruyko and Komodakis, 2016] ensemble on CIFAR-100 and CIFAR-10 [Krizhevsky, 2009], and a small CNN ensemble on MNIST and Fashion-MNIST [Xiao

¹From Lakshminarayanan et al. [2017, §2.4]: "The bootstrap draws N times uniformly with replacement from a dataset with N items. The probability an item is picked at least once is $1 - (1 - 1/N)^N$, which for large N becomes $1 - e^{-1} \approx 0.632$. So, the expected number of unique data points in a bootstrap sample is 0.632N."

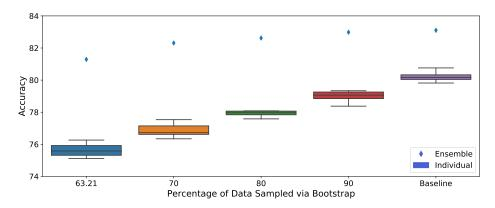


Figure 2: Bootstrap ensemble of Wide ResNet 28-10 for CIFAR-100. The results are consistent with Figure 1, which illustrate bootstrap for CIFAR-10.

et al., 2017]. We evaluate accuracy and expected calibration error [Naeini et al., 2015] of individual networks as well as ensembles. All ensembles trained have 10 members, unless indicated otherwise.

2.1 Resampling the dataset does not lead to improved performance

We evaluate a Wide Resnet on data from bootstrap draws from a dataset as well as on the standard dataset. As mentioned earlier, the bootstrap sampled data contains 63.2% unique points. We evaluate reweighting by resampling the training dataset for each ensemble member. The bootstrap is modified to sample data with replacement until a given percentage of the training dataset has been sampled. We sample up to 70%, 80%, 90%, and 99% of the training data. In this case diversity is in the form of a reweighting of the dataset which comes out of the randomness in the datapoint selection. Finally, we also report results for deep ensembles [Lakshminarayanan et al., 2017]: as a baseline, it can be interpreted as a special case of bootstrap over the entire 100% of the dataset and without reweighting datapoints.

In Figure 1 we show the distribution of ensemble member performance alongside ensemble performance in a box-and-whisker plot on CIFAR-10 and CIFAR-100. The median ensemble member's accuracy is marked by the orange line, with the minimum and maximum ensemble members marked by a dot or an end line depending on whether they are within 1.5 * the Inter Quartile Range (25th-75th percentile range) of the data. Models trained on bootstrap dataset (left most point corresponding to 0.632 marker) achieve a much smaller accuracy on their validation set than models trained on the full dataset, which is to be expected. While the ensemble of the bootstrap sample members performs better than the single model, the gains from ensembling do not overcome the drop in accuracy due to dataset size, underperforming an ensemble trained on the full dataset. As the number of unique datapoints in the training dataset increases, both the individual ensemble member performance and overall ensemble performance consistently improve peaking at the use of the full dataset. Ultimately, however, accounting for the % of data still does not demonstrate any value-add of bootstrap's resampling mechanism: the Deep Ensemble baseline accounts for all factors inducing randomness in the ensemble except resampling, and it performs just as well.

In Figure 3 we investigate ensemble size and its impact on calibration error and accuracy for varying fraction of unique datapoints. Ensembles trained with the bootstrap are dominated in accuracy by ensembles trained without it at every number of ensemble members from 2 up to 10. We also observe that deep ensembles require fewer networks to achieve the same performance. With calibration, the impact of full dataset training is not as dramatic. While the general trend is also for ensembles trained with more unique training datapoints to outperform models trained with a heavier bootstrap, CIFAR 10 trained with > 4 ensemble members and Fashion-MNIST trained with > 7 members show a negligible difference between ECE of ensembles trained on a varying number of unique samples. We also notice an interesting phenomenon with ECE on CIFAR-100 merits further investigation: where deep ensembles are better calibrated with increasing members but bootstrap ensembles are better calibrated for M=2 but their ECE becomes worse for higher M.

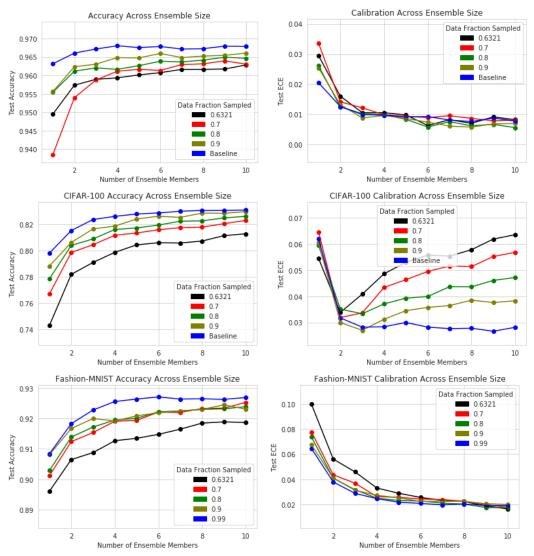


Figure 3: Bootstrap ensembles are dominated by standard deep ensembles on both accuracy and calibration error across the number of ensemble members. The baseline ensemble trains on the standard dataset (100% unique points) which is not resampled.

2.2 Further analysis of CIFAR-100 calibration results

On CIFAR-100 we observe a surprising calibration phenomena in Figure 3, where the model becomes increasingly overconfident as the ensemble size increases for resampled datasets, especially in the standard bootstrap setting where the fraction of unique datapoints is 63.21%.

To understand this surprising phenomenon, we evaluate calibration using metrics other than ECE. Concretely, we evaluate calibration using proper scoring rules [Gneiting and Raftery, 2007] such as Brier score [Brier, 1950] and negative log-likelihood (also known as the cross-entropy loss). We observe in Figure 4 that as the number of unique data points sampled and trained on by our ensemble members increases (with resampling) we see improvements in the Cross Entropy loss and in the Brier score. Our proper scoring rules also improve as the number of ensemble members improve, in contrast with the ECE on CIFAR-100 in Figure 1.

This suggests that the phenomenon could be due to how ECE measures calibration. In Figure 5, we report class-conditional ECE as well as reliability diagrams where we plot accuracy - confidence, where the ideal value corresponds to 0 [Nixon et al., 2019]. We observe that class-conditional

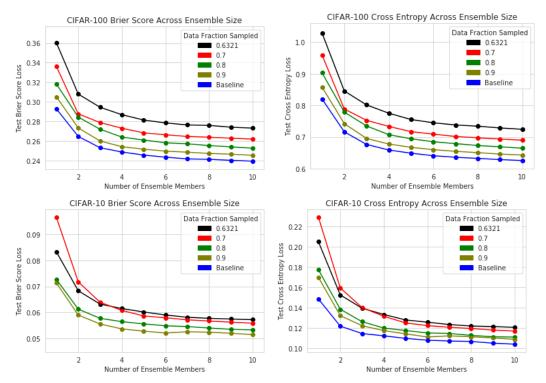


Figure 4: As bootstrap ensemble size increases, proper scoring rule performance consistently improves. This differs dramatically from the ECE on CIFAR-100, which ca increases with ensemble size for datasets with fewer unique datapoints than the full dataset.

ECE, where we compute ECE for each class independently and then average the values, behaves differently than ECE. This suggests that the surprising phenomenon of ECE becoming worse with increasing ensemble size could have been caused due to the probabilities from each class being on separate scales. The reliability diagrams show that bootstrapped ensembles may become more underconfident compared to baseline ensembles.

2.3 Sampling with vs without replacement

Bootstrap typically samples with replacement. This consequence changes the overall # training steps as we vary % unique data (we always fix the # of epochs), and it has likely implications for the ideal learning rate schedule and other hyperparameters. We show that these are not drivers of our results by comparing to sampling without replacement: that is, select a random k% of the original training dataset. Figure 6 shows results when sampling without replacement, with no major difference to sampling with replacement.

3 Discussion

We investigate the effect of bootstrapping strategies on the accuracy and calibration of ensembles. We find that the number of unique points significantly affects the accuracy of the ensemble as well as individual members. Across accuracy, calibration error, and proper scoring rules, using the entire dataset typically performs best with respect to calibration, and without the need for bootstrap's weighting mechanism. For future work, it would be interesting to investigate the effect of bootstrap on calibration under dataset shift [Ovadia et al., 2019] and detecting out-of-distribution inputs [Hendrycks and Gimpel, 2017, Lakshminarayanan et al., 2017].

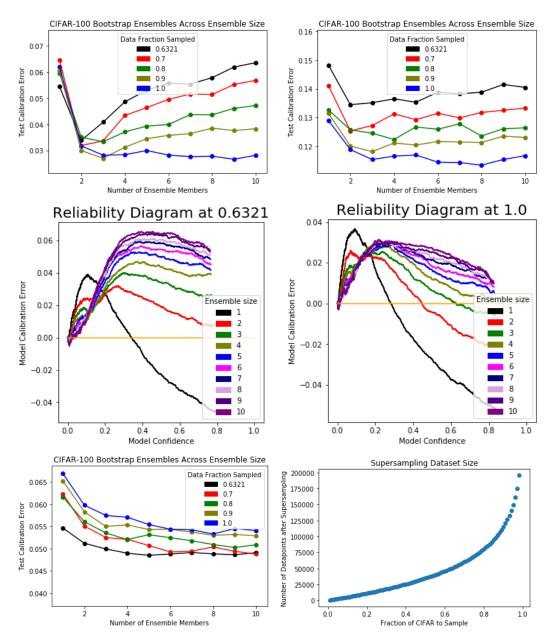


Figure 5: Interesting calibration phenomena on CIFAR-100. Top: ECE (Left) compared with Class-Conditional ECE (Right). In ECE predictions for different classes are merged and then the calibration error is computed. In Class-Conditional ECE classes have the calibration error computed independently and then an average is taken. Middle: Calibration error against model confidence reliability diagram as the ensemble size increases for bootstrapped ensembles (0.6321) vs baseline ensembles (1.0). Bottom Left: Calibration error measures which threshold probabilities at .01 and which are class conditional [Nixon et al., 2019] focus on the range of probabilities where models trained on less data are better calibrated. Bottom Right: Ratio of fraction of the dataset to the total number of datapoints sampled under resampling. The number of sampled datapoints grows exponentially as the fraction of the dataset to sample increases.

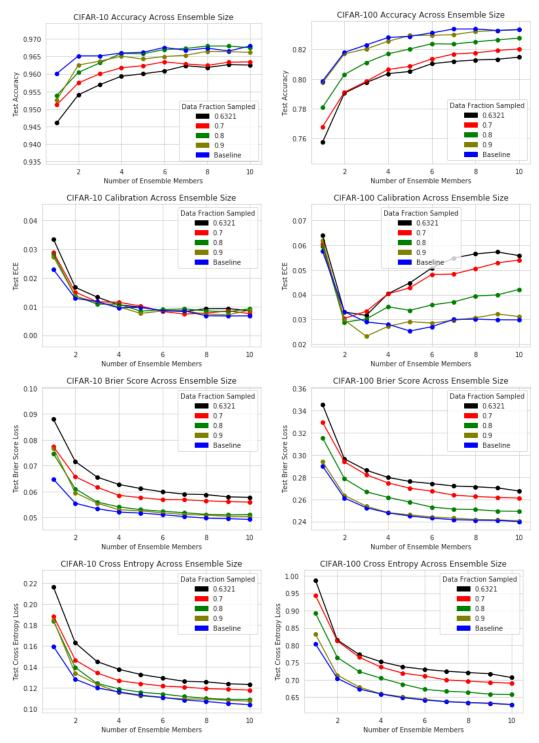


Figure 6: Comprehensive metrics for training when sampling without replacement on CIFAR-10 and CIFAR-100.

References

- L. Breiman. Random forests. Machine learning, 2001.
- Leo Breiman. Bagging predictors. Machine learning, 24(2):123-140, 1996.
- Glenn W Brier. Verification of forecasts expressed in terms of probability. *Monthly weather review*, 1950.
- Bradley Efron. Bootstrap methods: another look at the jackknife. In *Breakthroughs in statistics*, pages 569–593. Springer, 1992.
- Pierre Geurts, Damien Ernst, and Louis Wehenkel. Extremely randomized trees. *Machine learning*, 63(1):3–42, 2006.
- Tilmann Gneiting and Adrian E Raftery. Strictly proper scoring rules, prediction, and estimation. *Journal of the American statistical Association*, 102(477):359–378, 2007.
- Danijar Hafner, Dustin Tran, Timothy Lillicrap, Alex Irpan, and James Davidson. Reliable uncertainty estimates in deep neural networks using noise contrastive priors. 2018.
- Dan Hendrycks and Kevin Gimpel. A baseline for detecting misclassified and out-of-distribution examples in neural networks. In *ICLR*, 2017.
- Pavel Izmailov, Wesley J Maddox, Polina Kirichenko, Timur Garipov, Dmitry Vetrov, and Andrew Gordon Wilson. Subspace inference for bayesian deep learning. In *Uncertainty in Artificial Intelligence*, pages 1169–1179. PMLR, 2020.
- Alex Krizhevsky. Learning multiple layers of features from tiny images. 2009.
- Balaji Lakshminarayanan, Alexander Pritzel, and Charles Blundell. Simple and scalable predictive uncertainty estimation using deep ensembles. In *NeurIPS*, 2017.
- Stefan Lee, Senthil Purushwalkam, Michael Cogswell, David Crandall, and Dhruv Batra. Why M heads are better than one: Training a diverse ensemble of deep networks. *arXiv preprint arXiv:1511.06314*, 2015.
- Mahdi Pakdaman Naeini, Gregory F Cooper, and Milos Hauskrecht. Obtaining well calibrated probabilities using Bayesian binning. In *AAAI*, pages 2901–2907, 2015.
- Jeremy Nixon, Michael W Dusenberry, Linchuan Zhang, Ghassen Jerfel, and Dustin Tran. Measuring calibration in deep learning. In *CVPR Workshops*, pages 38–41, 2019.
- Yaniv Ovadia, Emily Fertig, Jie Ren, Zachary Nado, D Sculley, Sebastian Nowozin, Joshua V Dillon, Balaji Lakshminarayanan, and Jasper Snoek. Can you trust your model's uncertainty? Evaluating predictive uncertainty under dataset shift. In *NeurIPS*, 2019.
- Yeming Wen, Dustin Tran, and Jimmy Ba. BatchEnsemble: an alternative approach to efficient ensemble and lifelong learning. *arXiv* preprint arXiv:2002.06715, 2020.
- Florian Wenzel, Jasper Snoek, Dustin Tran, and Rodolphe Jenatton. Hyperparameter ensembles for robustness and uncertainty quantification. *Advances in Neural Information Processing Systems*, 33, 2020.
- Han Xiao, Kashif Rasul, and Roland Vollgraf. Fashion-MNIST: a novel image dataset for benchmarking machine learning algorithms. *arXiv preprint arXiv:1708.07747*, 2017.
- Sergey Zagoruyko and Nikos Komodakis. Wide residual networks. *arXiv preprint arXiv:1605.07146*, 2016.
- Sheheryar Zaidi, Arber Zela, Thomas Elsken, Chris Holmes, Frank Hutter, and Yee Whye Teh. Neural ensemble search for performant and calibrated predictions. *arXiv* preprint arXiv:2006.08573, 2020.